Connect The Alphabet

Draw a line between each letter and the picture that starts with the sound of that letter.

-

Coloring Page

Name: _____

Color the picture and the words.


C

m

Q


n

t









Name: _____

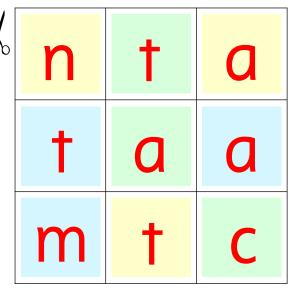
Draw a circle around all the letter n's in the box. There are nine of them.

Alphabet Cut and Paste

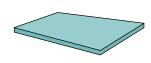
Cut out the letters. (If you have safety scissors, it's good practice for a child to cut paper.)

Then have your child paste or tape the letters into the boxes (below) to form three words.


Name:	
-------	--











Writing Page
Trace the words and the

two dotted pictures.

Name: _____

Help the little noses go to the candy store without bumping into any fish.



